

# **ATTALLA CITY**

SCHOOL SYSTEM SNAPSHOT: 2020 EDITION\* 101 Case Avenue | Attalla, AL 35954 | (256) 538-8051

Superintendent Board Members Jeff Colegrove

Gary A. Huff, Deborah A. Dixon, Wyman Cash, Rev. Preston Nix, Jack D. Smith

#### By the Numbers

	Schools <sup>1</sup>	3
	Students/ADM <sup>2</sup>	1,608
¥.	Free & Reduced Lunch	68%
	Community Eligibility Program	43%
	Number of Route Buses <sup>3</sup>	12
	State-Funded Buses <sup>4</sup>	<b>67</b> %
	Students Bused	517
Å	Full-Time Employees	189
	Teachers	104
	Principals/ Assistant Principals	5
	Counselors	4
	Librarians	3
	Other Certified Employees	5
	Support Personnel	68
Schools	with enrollment, including Alternative and Career Technical Ec	lucation

<sup>1</sup> Schools with enrollment, including Alternative and Career Technical Education <sup>2</sup> Average Daily Membership

- <sup>3</sup> Data collected in FY16 and used for FY18 funding
- <sup>4</sup> Percent of school system bus fleet renewal eligible for state funding
- <sup>5</sup> Calculation excludes Transportation Fleet Renewal and Public School Fund Capital Outlay
- <sup>6</sup> 2017-2018 NEA Rankings of the States

\$1,101,339 1.09 Cost of One Month's Number of Months **Operation**<sup>5</sup> **Reserve Balance Compare Your School System Total Per-Pupil Expenditures (PPE)** ATTALLA CITY \$9,086 ALABAMA AVERAGE \$9,901 ALABAMA LOWEST SYSTEM \$5,913 \$13,445 ALABAMA HIGHEST SYSTEM UNITED STATES AVERAGE<sup>6</sup> \$12,602 Attalla City Per Pupil Expenditures Federal PPE Rank \_\_\_\_\_ 64 State PPE Rank 78 Local PPE Rank \_\_\_\_\_ 108

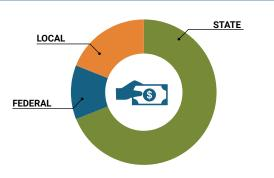
Per Pupil Expenditures among 137 systems

OVERALL SYSTEM RANK 113

\* THIS REPORT INCLUDES FISCAL YEAR 2018 DATA

## **School System Revenue**

#### How was your school system funded?<sup>1</sup>





### **School System Spending**

#### How did your school system spend state & local dollars?<sup>1</sup>

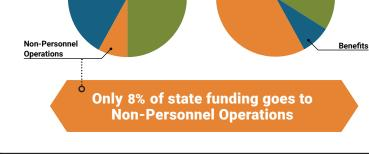
**STATE** 

Salaries

Benefits

	STATE SPENDING <sup>2,3</sup>	LOCAL SPENDING <sup>2</sup>	
Salaries	\$6,974,050	\$705,464	
Benefits	\$2,803,613	\$160,304	
Non-Personnel Operations	\$794,841	\$1,178,224	
TOTAL	\$10,572,505	\$2,043,992	

<sup>3</sup> Includes 10-mill match



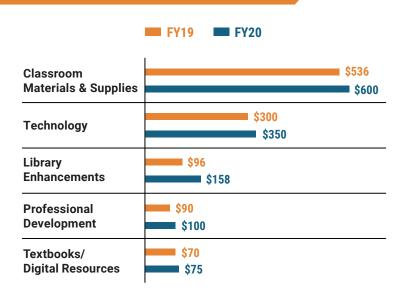
Non-Personnel

Operations

LOCAL

Salaries

## Instructional Support



# Educational Advancement & Technology Fund<sup>4</sup>



<sup>4</sup>These one-time supplemental funds may be used for repairs and deferred maintenance, classroom instructional supplies, insurance for facilities, transportation, technology and school safety measures.

## System Debt

#### TOTAL DEBT<sup>5</sup> \$14,003,525

DEBT PER STUDENT \$8,709

<sup>5</sup> The debt totals in system audit reports may differ due to audit adjustments

43 South Jackson Street Montgomery, Alabama 36104

1-800-562-0601 | AlabamaSchoolBoards.org

🎔 @AlaSchoolBoards 🛛 f Facebook.com/AlabamaSchoolBoards



Sally Smith, J.D. Executive Director

**Lissa Tucker, J.D.** Director of Government Relations